9



## **BT8310** Professional Video Wall Mount With Quick Lock Push System

Designed to make video wall installations as quick and simple as possible, this modular video wall mount can be used to create unlimited video wall configurations in both landscape and portrait format. The BT8310 features a pop-in, pop-out system which enables quick and easy access to the rear of mounted screens for servicing and maintenance and 8 point micro-adjustment, making accurate screen alignment quick and easy.

SPECIFICATION	
Recommended Screen Size	42" - 65"
Max Load	75kg
VESA® compatibility (as standard)	200 x 200 to 400 x 400
VESA® compatibility (with included adaptors)	up to 600 x 400*
Flat to Wall Depth (with micro-adjustment)	94mm to 108mm*
Popped Out Depth (with micro-adjustment)	286 to 300mm*
Colour	Black

## FEATURES

- Modular mount for unlimited wall display configurations
- Suitable for landscape or portrait screen mounting
- Push to open / push to close system provides quick and easy service access
- Tool-less micro-adjustments at 8 points for seamless display alignment
- Suitable for both wall or pole mounting
- Integrated cable management
   Screen specific wall plate spacers (available separately) dramatically shorten install times by eliminating guesswork and on-site calculations
- Perfect solution for mounting screens into a recessed wall
- Locking kit (**BT8310-LK**) to prevent accidental pop-out of mount is also available (separately)
- Safety screws help prevent unauthorised removal of screens
- Includes Interface Adaptor Arms as standard (pictured below)
- for use with screens with VESA 600 x 400 fixings
- All mounting hardware included
- \*Please note using the included Interface Adaptor Arms to mount VESA 600 x 400 screens will increase the total depth of the product by 6mm, for a total depth of: 100mm to 114mm, or 292mm to 306mm whilst popped out.







Push to open / push to close system provides quick and easy service access



VESA 600

4Õ0

65'

Tool-less micro-adjustment at 8 points for seamless display alignment



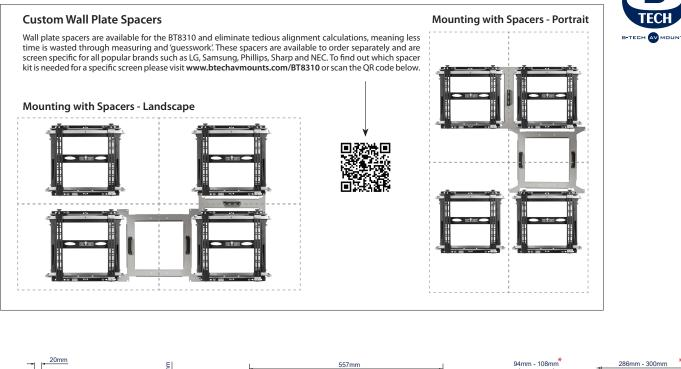
Optional Interface Adaptors for VESA 600 x 400 fixings included as standard

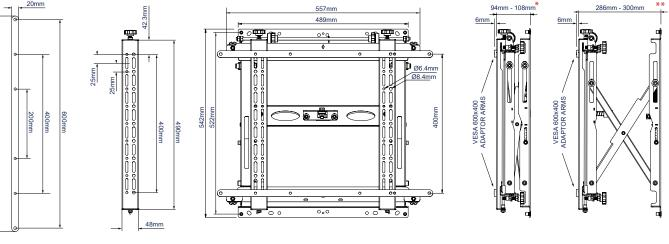


And I all the second



For More Information Visit www.btechavmounts.com





FRONT VIEW WITH ADAPTOR ARMS

ADAPTOR ARMS

20mn

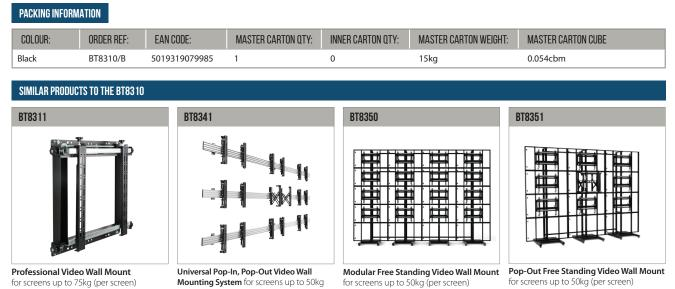
**INTERFACE ARM** 

\*Total depth increased to 100mm - 114mm when using VESA 600 x 400 adaptors

\*\*Total depth increased to 292mm - 306mm when using VESA 600 x 400 adaptors

SIDE VIEW CLOSED

SIDE VIEW EXTENDED



SS-V6.1-BT8310-110117

③ For More Information Visit www.btechavmounts.com

**B-TECH** PROFESSIONAL

Mounting System for screens up to 50kg (per screen)

for screens up to 50kg (per screen)

for screens up to 50kg (per screen)